

For technical specs, installation instructions, guidelines, and warranty information visit estoneworks.com/resources.

While most manufacturers of stone veneer are driven solely by product, our national company has extensive experience with skilled masons who install our product. Working directly with stone masons, seeing projects from concept to completion gives us an unrivaled understanding of what creates excellence in a finished stone product.



estoneworks.com

800-891-5402

570-391-0500 | 98 Peasant Run Road | Orwigsburg, PA 17961

©2017 Environmental StoneWorks, Inc. All rights reserved. Lit Item #ESW-136 04/17

STONEWORKS.



STONEWORKS.



NORTHEAST SELECTION GUIDE

THE ONLY NATIONAL MANUFACTURER AND INSTALLER OF STONE VENEER

Founded by private investors with an entrepreneurial spirit and a long-term strategic vision, Environmental StoneWorks has been expanding its stone veneer solutions from coast to coast for the past three decades. Today, that same entrepreneurial spirit and vision is alive and well with five national manufacturing facilities strategically located across the U.S. to minimize freight costs for current markets served.

Environmental StoneWorks' styles and colors are Inspired by Nature and Crafted by Precision[®] by replicating natural stones selected from regions across the U.S. and molded into stone and brick veneer varieties. We manufacture all stone, brick, and accessories out of lightweight aggregate, Portland cement, iron oxide pigments, and proprietary additives.

The independent third party agency, IAPMO Evaluation Service, evaluated and approved the quality of Environmental StoneWorks' manufactured stone veneer utilizing the highest standards. Proud to be the first stone veneer manufacturer to meet the strictest acceptance criteria in the industry, Environmental StoneWorks' test results far exceed AC51 requirements. Environmental StoneWorks' IAPMO Evaluation Service report number IAPMO ER #386 is available online at www.iapmoes.org.

SHADE & COLOR

Environmental StoneWorks makes every effort possible to capture the natural colors of its stone by using state-of-the-art photography. To ensure the style and color you are choosing from this brochure is best for you, we recommend viewing a sample of your desired selection prior to ordering.

WARRANTY

Environmental StoneWorks warrants that its products shall be free from defects for a period of fifty (50) years from the date of purchase provided they are installed in accordance with the manufacturer's instructions and used on a structure that conforms to local building codes.

This Warranty covers only manufacturing defects in Environmental StoneWorks' products. It does not cover damage resulting from building settlement, wall movement, contact with chemicals, efflorescence, stain or paint, discoloration due to airborne contaminates, staining or oxidation. The Toughest Stone Out There! To review the warranty in whole visitestoneworks.com resource section.








CUT STONE



Appalachian Cut Stone







Aspen Cut Stone



Aspen/Buckeye (50%/50%) Cut Stone



Atglen Cut Stone



Autumn Cut Stone



Autumn/Buckeye (50%/50%) Cut Stone



Bucks County Cut Stone NE



Buff Cut Stone



Bull Run Cut Stone



Carolina Cut Stone



Champagne Cut Stone



Autumn/Buckeye (50%/50%) Cut Stone

CUT STONE (cont.)



Dakota Cut Stone



Laurel Creek Cut Stone



Manor Cut Stone



New England Cut Stone



Ohio Blue Vein Cut Stone



Pennsylvania Cut Stone





Provence Cut Stone

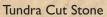


San Francisco Cut Stone



Texas Cut Stone







H

Valley Brook Cut Stone



New England Cut Stone



Washington Cut Stone



LEDGESTONE

LEDGESTONE



Appalachian Ledgestone



Aspen Ledgestone



Aspen/Buckeye (50%/50%) Ledgestone



Autumn Ledgestone



Autumn/Buckeye (50%/50%) Ledgestone



Brandywine Ledgestone





Bucks County Ledgestone




Bull Run Ledgestone



Champagne Ledgestone



Chardonnay Ledgestone







Carolina Ledgestone



LEDGESTONE (cont.)

LEDGESTONE (cont.)





Chestnut Ledgestone

Conestoga Ledgestone



Dakota Ledgestone



Kentucky Ledgestone



Manor Ledgestone



New Hampshire Ledgestone



New England Ledgestone

F-A	FF
Serve the	Inda
at at the second	
	F.
and	-
and the state	the spectrum of
	The the
	The The

PA Sierra Ledgestone





LEDGESTONE (cont.)

LEDGESTONE (cont.)



Pennsylvania Ledgestone



Provence Ledgestone





Sequoia Ledgestone




Tan Ledgestone



Valley Brook Ledgestone



Washington Ledgestone



COBBLE LEDGESTONE



Kentucky Cobble Ledgestone



Pennsylvania Cobble Ledgestone

SOUTHERN LEDGESTONE





Aspen Southern Ledgestone



Bucks County Southern Ledgestone





Autumn Southern Ledgestone



Buckeye Southern Ledgestone



PA Sierra Southern Ledgestone

PROSTACK® LITE



Aspen ProStack Lite



Black Rundle ProStack Lite



Buckeye ProStack Lite



Bucks County ProStack Lite



Cypress ProStack Lite



Dakota ProStack Lite




Nantucket ProStack Lite



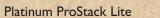
Manor ProStack Lite



Pheasant ProStack Lite









Salmon ProStack Lite



Seasons ProStack Lite



FIELDSTONE



Aspen Fieldstone



Aspen/Buckeye (50%/50%) Fieldstone



Atglen Fieldstone



Autumn Fieldstone



Autumn/Buckeye (50%/50%) Fieldstone



Buckeye Fieldstone



Buckeye Rubble Fieldstone



Bucks County Rubble Fieldstone



Buff Fieldstone



Conestoga Fieldstone



Grey Fieldstone



Honeybrook Fieldstone



FIELDSTONE (cont.)



New England Fieldstone



PA Sierra Fieldstone



Pacific Fieldstone



Sequoia Fieldstone






Tundra Fieldstone



Valley Brook Fieldstone



MODERN PERSPECTIVES



Mercer Armagosa



Taupe Armagosa

Cream Bugnato with Legna Accento





Cream Chisel






Cream Imperial

Desert Sunset Luxor



Taupe Luxor with Sabbia Accento



Cream Prairie Stone



Osceola Prairie Stone





20






CAST BRICK




Aspen Tumbled Brick

and the second comments	
and and the	
1	TENT
L'YERRAN	And Andrews
	1.

Charleston Tumbled Brick



Benson Tumbled Brick



Harvest Tumbled Brick





AVAILABLE COLORS

KEYSTONES & ANGLED **TRIM STONES**

natural top

natural top

Keystone: 12"W X 10"H X 5"B X 2" thickness split edge, natural face



MANTLE & BRACKET Add an impressive stone mantle to any fireplace or stone wall.

Mantle Stone: 60"L X 10"W X 2"H rock edge, natural top

Mantle Bracket: 10" X 7" X 2.5" X 3" (thick) split edge Angle Left Rectangle Trim Stone: @102 degrees 6"W X 8"H X 2"B split edge,

ELECTRICAL OUTLET & LIGHT STONES

Ready made with holes precast. Light Box (octagon): 7.75" X 7.75" X 1.75"



Light Box (double outlet): 8" X 8" X 2" double outlet split edge, natural top 8" X 10" X 2" double outlet split edge natural top

Light Box (double outlet, center): 9.5" X 15" X 2" double outlet center split edge, natural top

Light Box (single outlet): 8" X 6" X 2" single outlet split edge natural top



BRICK CORNERS & ROWLOCKS

Specially fabricated corners and rowlocks help complete a striking, natural look indistinguishable from a full brick application.

Soldier Course: 8"L x 5"W x 2"H 2" Brick Soldiers: 2.25"L X 7.5" W X 2" thick Brick Rowlock: 18"L X 3.5"W X 3.5"

Constant of the second second **HEARTH STONES**

ACCESSORIES



The perfect accent for windows and doors.



Angle Right Rectangle Trim Stone: @102 degrees 6"W X 8"H X 2"B split edge,

WALL CAPS

Finish stone walls for striking landscape features.

Peaked Wall Cap Stretcher: 36"L X 12"W X 1.75"H rock edge 5" height stone cut top 36"L X I4"W X I.75"H rock edge 5" height stone cut top 36"L X 16"W X 1.75"H rock edge 5" height stone cut top

Peaked Wall Cap End: 36"L X 12"W X 1.75"H rock edge 3 sided, 5" height stone top 36"L X 14"W X 1.75"H rock edge 3 sided, 5" height stone top 36"L X 16"W X 1.75"H rock edge 3 sided, 5" height stone top

Flat Wall Cap: 3'L X 12"W X 1.75"H rock edge, natural top 4'L X 12"W X 1.75"H rock edge, natural top 4'L X 14"W X 1.75"H rock edge, natural top 4'L X 16"W X 1.75"H rock edge, natural top

COLUMN POST CAP

These specially designed stones add architectural beauty to any columns, pillars, or walls.

Flat Post Cap: 24"W X 24"L X 1.75"H rock edge, natural top

Peaked Post Cap: 24"L X 24"W X 2.25"H X 5.06 height, rock edge, stone cut top

SHUTTER BLOCKS 13.5"W X 2.5"W X 2.5" T



Call Marine

24" X 2.25" back. 3" bottom 1.75" face

Complete your fireplace with a stone-faced hearth. 20"L X 24"W X 1.75"H split edge, natural top

LINTELS 48"L X 8" W X 2" H split edge, natural top

TYPE S CEMENT grey, 80 lb bag

FELT/TAR PAPER GM Craft 30

WIRE LATH (min order | bundle) 8'X 2' (10 pcs per bundle)